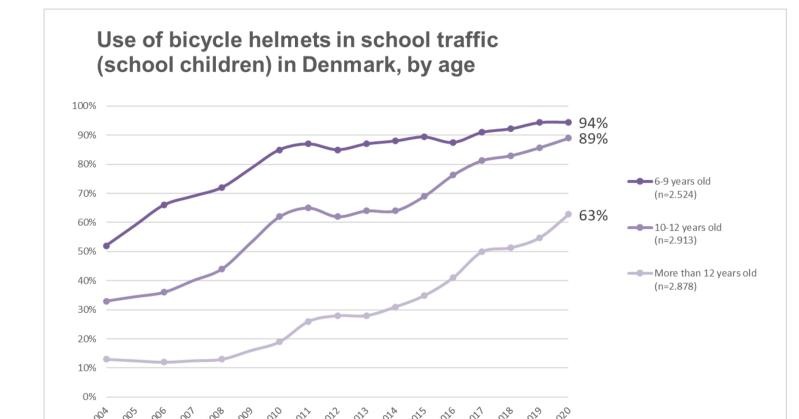


Denmark



- Population: 5.8 million
- 9 out of 10 Danes own a bike
- Bicycling is a key part of Danish culture and daily transportation. In average a person cycles 500 km a year.
- No. 2 cycling country in the world (The Netherlands being no. 1)
- Excellent bicycling infrastructure
- 2020: 20 killed cyclists
- No legislation on use of helmet
- Is it possible to make cyclists wear a helmet voluntarily?

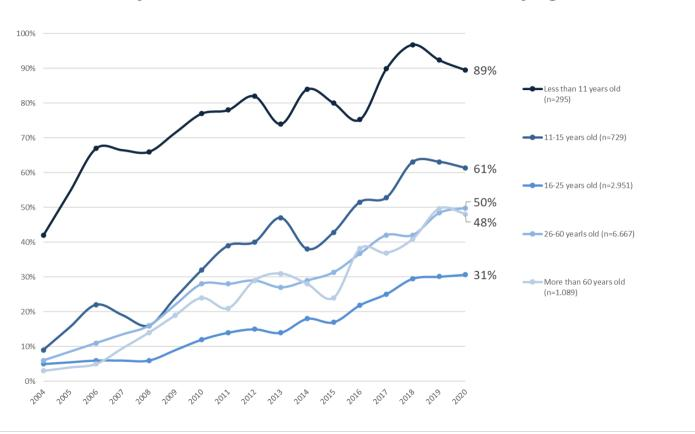




Source: "Observation study of bicycle helmet use" 2004-2020, Danish Road Safety Council



Use of bicycle helmets in urban traffic in Denmark, by age



Source: "Observation study of bicycle helmet use" 2004-2020, Danish Road Safety Council





Availability

Helmets should be accessible, cheap, and well designed

- Pilot project in 2009
- 4 Danish artists designed the helmets
- Sold in Netto supermarkets
- Price: €25
- Profit from sale donated to the Brain Injury Society
- The helmets sold out very quickly, so we repeated the campaign!





En stadig større del af de cyklister, der ender på OUH efter et



t urealistisk prisskilt? Vil

dense fik med ét hug kar halv million af prisen

Stop for satan, det er den

Flextrafik tog Vibeke med 50 kilometer lang omvej

John undrer sig over uken

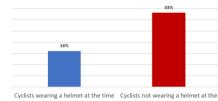
Hvorfor sejler de aldrig no

to reduce head injury by 48%, serious head injury by 60%, traumatic brain injury by 53%, face injury by 23%, and the total number of killed or seriously injured cyclists by 34%.

Source: Bicycle helmets - To wear or not to wear? A meta-analyses of the effects of bicycle helmets on injuries, Alena Høye Accident Analysis & Prevention Volume 117, August 2018

Rigtigt 🗸 1178Fonder

Proportion of head injuries among seriously injured cyclist



of the accident time of the accident


Source: The Danish Road Directorate, 2015-2019

Quiz dig klogere på vikinger og cykelhjelme! Tag testen

Forkert %



Attractiveness



Find one error



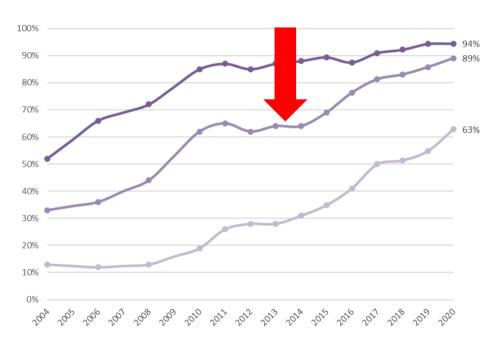
Design your own helmet



Elderly cyclists: If you protect yourself and avoid injury, you can cycle for many more years to come



Use of bicycle helmets in school traffic (school children) in Denmark, by age



Example:

2010-2013:

Stagnation in helmet use for tweens (10-12 year olds)

Main reasons

-6-9 years old

(n=2.524)

10-12 years old (n=2.913)

(n=2.878)

More than 12 years old

- 1. Parents give up
- 2. Domino effect in class

The age is the time

The children drop their helmet
They start cycling alone
The number of accidents increase

What to do?

Parents must insist their child wear a helmet and be role models themselves



Campaign: "Annoying Parents", 2014-2020

With humor and irony the campaign salutes parents who:

- Make their children wear helmets: "Because I say so!"
- Talk to other parents about helmet use
- Make agreements with other parents in school
- Wear a helmet themselves











Main barriers among adults today:

I look silly.

My hair gets ruined.

I forget to take it with me.

It's awkward to carry around.

I want to buy one, I just haven't got round to it yet.

I'm not used to it.

It's only

a short trip.

"Imagine it was mandatory to wear a bicycle helmet. Would it affect your behaviour"?

> "Yes, I would stop cycling or cycle less":

> > 2013: 24 % 2017: 13 % 2021: 10 %

Source: Cyclist surveys 2013, 2017, 2021 Epinion for The Danish Road Safety Council



Watch the Viking campaign video here:

A helmet has always been a good idea - YouTube